

## Product information sheet MILI

Item no. 519413

## **Benefits**



- Slender body with a J-shaped spout
  For the easy filling of tall pots and vases
  Enlarged working radius thanks to the 360° swivel spout

## Colours

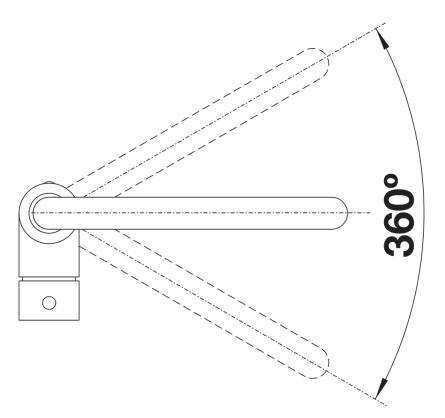


Available colours: chrome

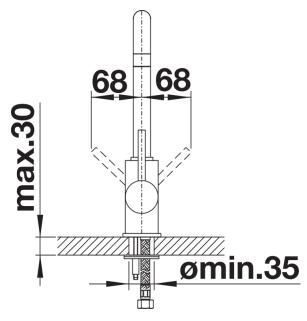
galvanic chrome

- 360° swivel spout for greater reach
- Ø 35 mm tap hole required
- With ceramic disk cartridge
- Patented jet regulator for markedly reduced scaling
- Flexible connector pipes, 500 mm long and 3/4"" nut
- Stabilisation plate to increase the stability of the tap when fitted in stainless steel sinks

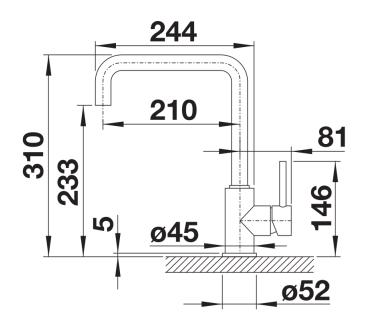
## Details



Swivel range



Side view hand gear 2D



Side view